

MSHA December Stakeholder Meeting

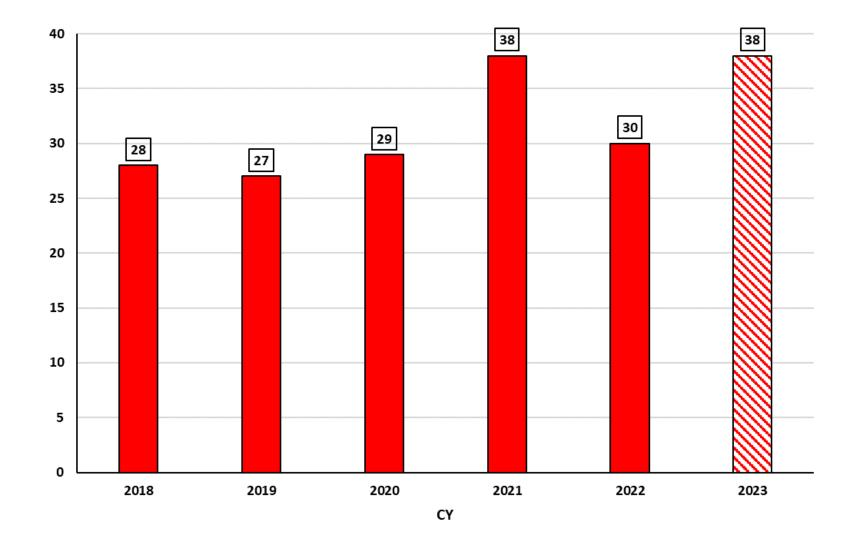
December 6th, 2023 Brian Goepfert Administrator for Mine Safety and Health Enforcement Office of Mine Safety and Health Enforcement



1

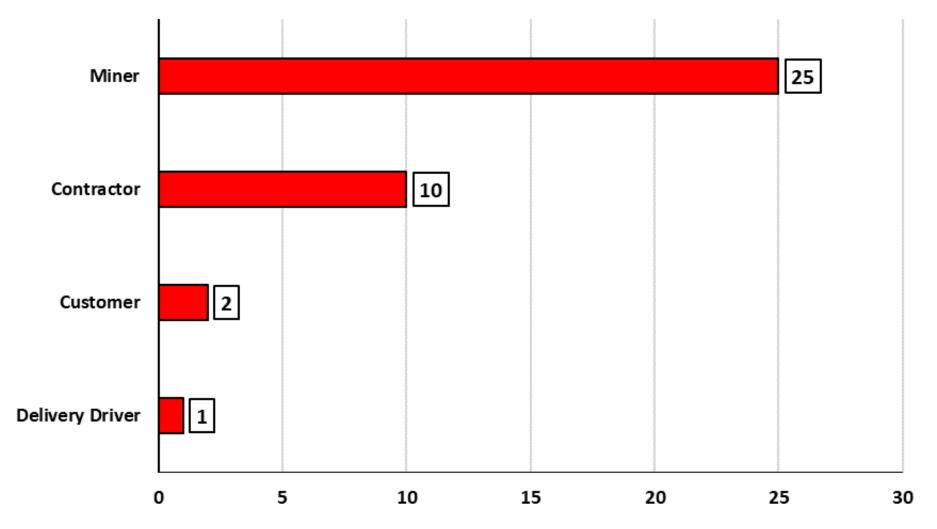


All Mining Fatalities (CY 18-23 to date)



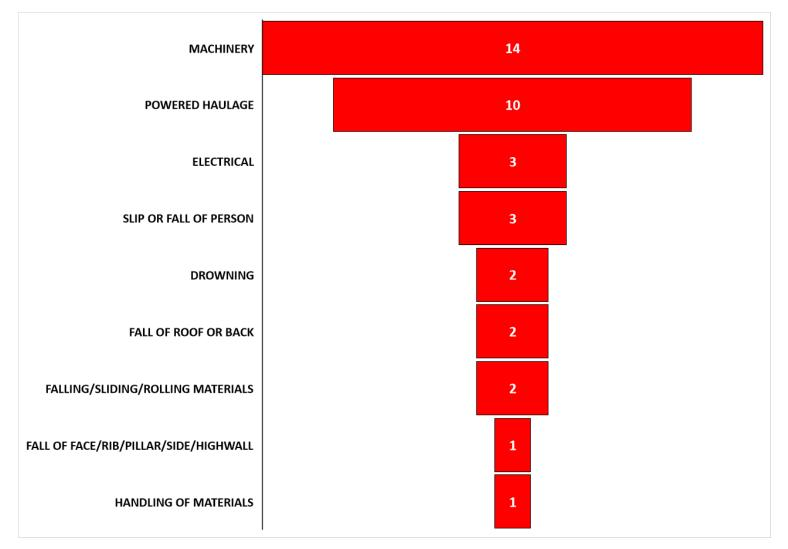


Miner, Contractor, Customer Fatality Breakdown (CY 23 to date)

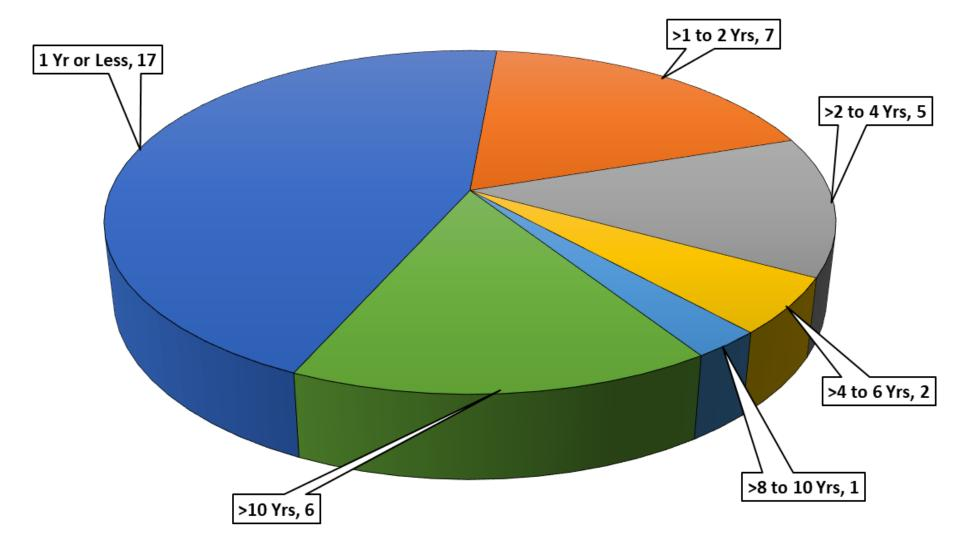


*To date as of 12/04/2023

CY 2023 Fatalities to Date by Classification



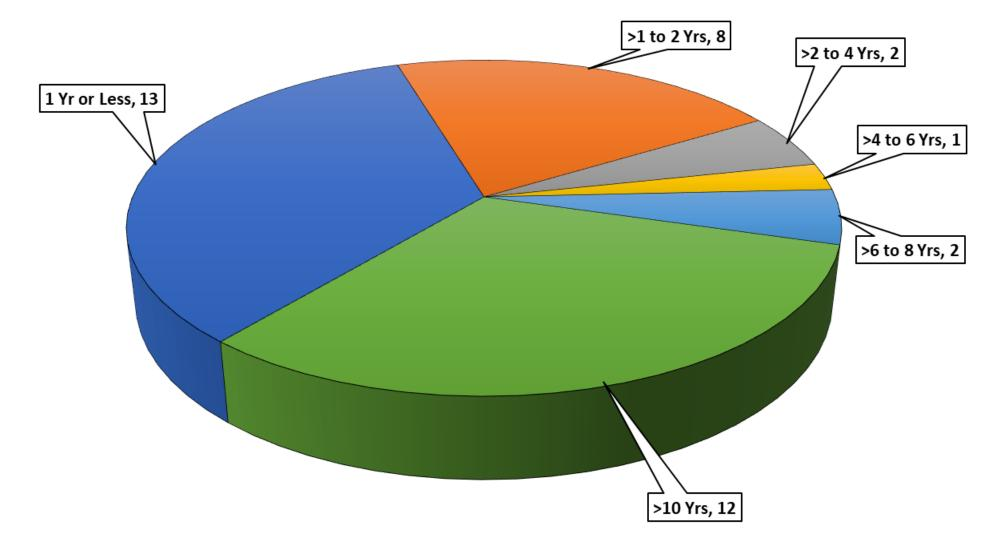
CY 2023 Fatalities to Date by Experience at the Mine



*To date as of 12/04/2023

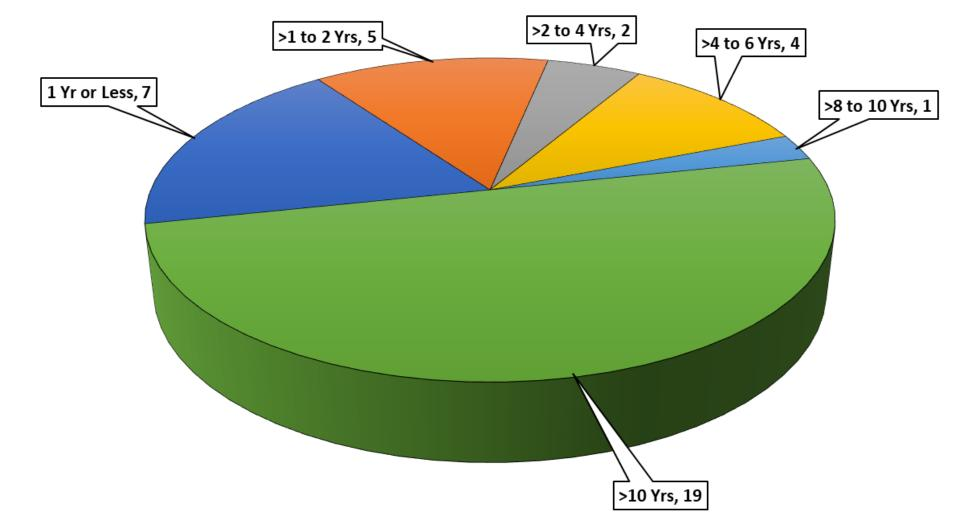


CY 2023 Fatalities to Date by Experience at the Activity





CY 2023 Fatalities to Date by Total Mining Experience



*To date as of 12/04/2023



Stillwater Mining Company Stillwater Mine Nye, Montana Accident Classification: Machinery November 13, 2023

A rotating drill steel of a roof bolting machine entangled a miner, causing fatal injuries.





Nevada Gold Mines Genesis Carlin, Nevada Accident Classification: Powered Haulage September 17, 2023

A miner died when he rolled over the truck he was operating.





Superior Silica Sand LLC San Antonio Plant Bexar, Texas Accident Classification: Fall of Person August 5, 2023

A customer truck driver was fatally injured when he fell from a large container mounted on the trailer of his truck. The victim climbed onto the container and fell while dismounting the container. The victim succumbed to his injuries on August 8, 2023.





District Stakeholder Meetings

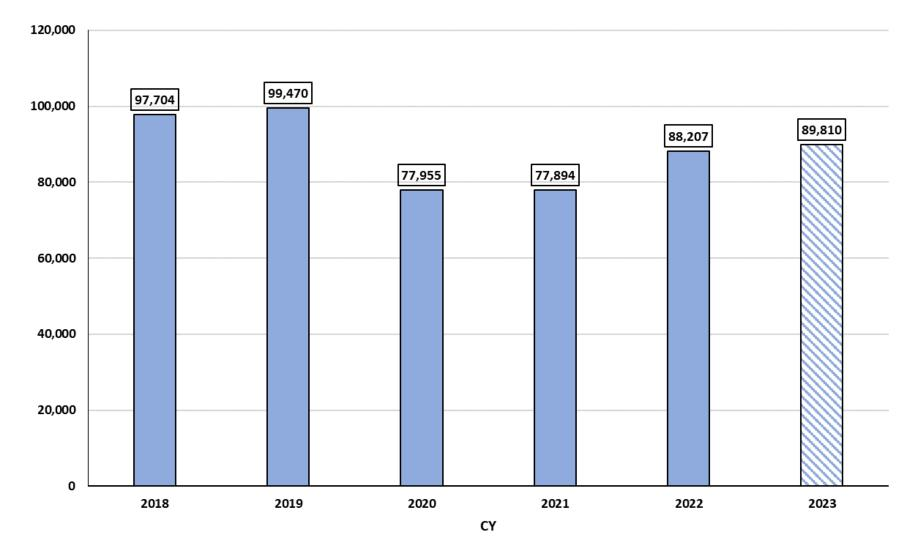


MONITORING ACCIDENT TRENDS IN THE MINING INDUSTRY RESPONDING TO THE INCREASE IN FATAL ACCIDENTS

FIRST DISTRICT STAKEHOLDER MEETING – JANUARY 23RD, 2024



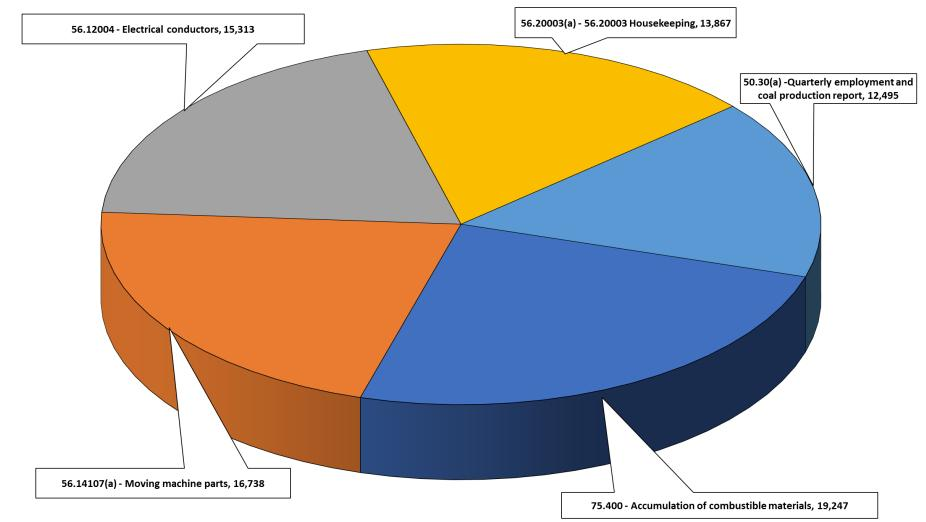
Total Issuances (CY 18-23 to Date)



*To date as of 12/04/2023

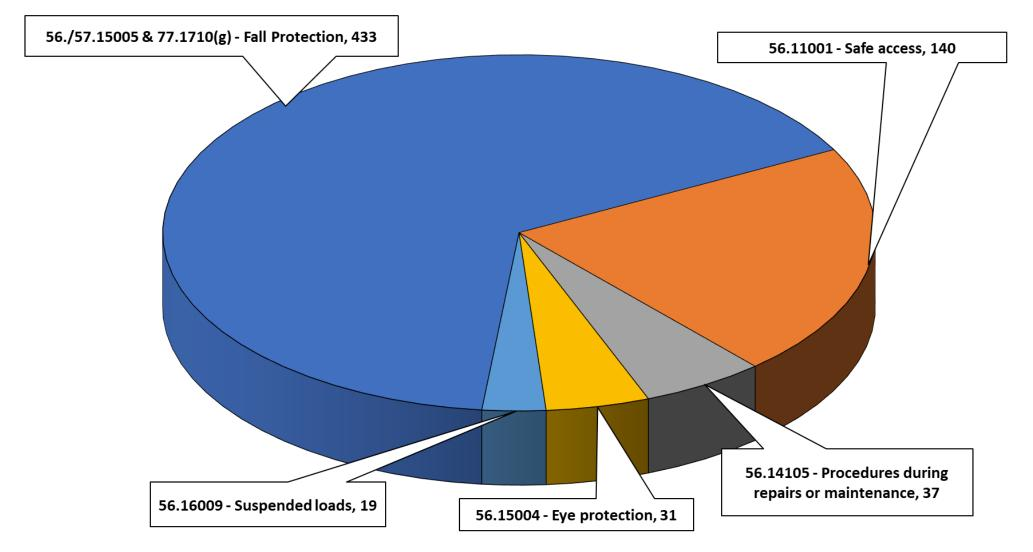


Top 5 30 CFR Standards Cited at All Mines (CY 18-23 to Date)





Top 5 30 CFR Standards Related to All Imminent Danger Orders (CY 18-23 to Date)









Health Orders at All Mines							
	FY 2018	FY 2019	FY 2020	FY 2021	FY 2022	FY 2023	
104(b) Orders	10	23	16	15	22	21	
104(d)(1) Orders	0	1	0	0	0	0	
104(d)(2) Orders	3	0	1	0	0	0	







Dust Samples at All Mines								
	FY 2018	FY 2019	FY 2020	FY 2021	FY 2022	FY 2023		
Number of Dust Samples	31,582	31,939	25,217	25,374	25,766	27,084		
Mines Sampled	3,618	3,900	3,293	3,945	3,477	3,838		
Enforecable Overexposures	382	359	236	232	238	274		



Enhanced Enforcement at MSHA (FY 23)

	Block Against	New Miner	Task	Traffic	Total
Issuance Categories	Motion	Training	Training	Control	Issuances
Number of Issuances	287	347	310	90	1,034
S&S %	64%	63%	53%	69%	61%
Total Unwarrantable Failures	16	2	6	3	27



Total HCC's Received by MSHA (FY 18-23)

